

3701, 40, Simin-daero 365beon-gil,
Dongan-gu, Anyang-si, Gyeonggi-do, 14057, Korea
Tel: +82-31-425-6200 / Fax: +82-31-424-0450

www.kes.co.kr

Test report No.: KES-E1-18T0032 Page (1) of (60)

## **EMC TEST REPORT For CE**

Test Report No. : KES-E1-18T0032

Date of Issue : Jan. 08, 2018

Product name : Network Camera

Model/Type No. : LND-6030RP

Variant Model : LND-6020RP, LND-6010RP

**Applicant**: Hanwha Techwin Co., Ltd.

Applicant Address : 1204, Changwon-daero, Seongsan-gu Changwon-si,

Gyeongsangnam-do, Korea

Manufacturer : Hanwha Techwin (Tianjin) Co.,Ltd.

Manufacturer Address : No.11 Weiliu Rd, Micro-Electronic Industrial Park, TEDA,

Tianjin, 300385, People's Republic of China

Date of Receipt : Dec. 21, 2017

Test date : Dec. 27, 2017 ~ Dec. 31, 2017

Tested by

刘 差 笔

Dong II, Lee EMC Test Engineer

Reviewed by

Dong-Hun, Jang EMC Technical Manager

This test report is not related to KOLAS.



3701, 40, Simin-daero 365beon-gil, Dongan-gu, Anyang-si, Gyeonggi-do, 14057, Korea Tel: +82-31-425-6200 / Fax: +82-31-424-0450 www.kes.co.kr Test report No.: KES-E1-18T0032 Page (2) of (60)

#### REPORT REVISION HISTORY

Date	Test Report No.	Revision History
Jan. 08, 2018	KES-E1-18T0032	Issued

This report shall not be reproduced except in full, without the written approval of KES Co., Ltd. This document Jun be altered or revised by KES Co., Ltd. personnel only, and shall be noted in the revision section of the document. Any alteration of this document not carried out by KES Co., Ltd. will constitute fraud and shall nullify the document.

#### KES Co., Ltd.

3701, 40, Simin-daero 365beon-gil, Dongan-gu, Anyang-si, Gyeonggi-do, 14057, Korea Tel: +82-31-425-6200 / Fax: +82-31-424-0450 www.kes.co.kr Test report No.: KES-E1-18T0032 Page (3) of (60)

#### **TABLE OF CONTENTS**

1.0	General Product Description	
1.1	Test Voltage & Frequency	6
1.2	Variant Model Differences	6
1.3	Device Modifications	
1.4	Equipment Under Test	
1.5	Support Equipments	
1.6	External I/O Cabling	
1.7	E.U.T Operating Mode(s)	
1.8	Configuration	
1.9	Remarks when standards applied	
	Calibration Details of Equipment Used for Measurement	
	Test Facility	
	Laboratory Accreditations and Listings	
2.0	Test Regulations	
2.1	Conducted Emissions at Mains Power Ports	
2.2	Conducted Emissions at Telecommunication Ports	
2.3	Radiated Electric Field Emissions(Below 1 GHz)	
2.4	Radiated Electric Field Emissions(Above 1 GHz)	
2.5	Harmonic Current Emissions	
2.6	Voltage Fluctuations and Flicker	
3.0	Criteria for compliance	
3.1	Electrostatic Discharge	
3.2	Radiated Electric Field Immunity	
3.3	Electrical Fast Transients/Bursts	
3.4	Surge Transients	
3.5	Conducted Disturbance	
3.6	Voltage Dips and Short Interruptions	
	NDIX A – TEST DATA	
	onducted Emissions at Mains Power Ports	
	onducted Emissions at Telecommunication Ports	
R	adiated Electric Field Emissions(Below 1 础)	40
R	adiated Electric Field Emissions(Above 1 砒)	41
	armonic Current Emissions and Voltage Fluctuations and Flicker	
Te	est Setup Photos and Configuration	45
С	onducted Voltage Emissions	45
	onducted Telecommunication Emissions	
R	adiated Electric Field Emissions(Below 1 6Hz)	47
R	adiated Electric Field Emissions(Above 1 毗)	48
Н	armonic Current Emissions and Voltage Fluctuations and Flicker	49
	ectrostatic Discharge	
R	adiated Electric Field Immunity	50
El	lectrical Fast Transients/Bursts	51
	urge Transients	
	onducted Disturbance	
	oltage Dips and Short Interruptions	
	UT External Photographs	
E	UT Internal Photographs	56



3701, 40, Simin-daero 365beon-gil, Dongan-gu, Anyang-si, Gyeonggi-do, 14057, Korea Tel: +82-31-425-6200 / Fax: +82-31-424-0450 www.kes.co.kr Test report No.: KES-E1-18T0032 Page (4) of (60)

## 1.0 **General Product Description**

## Main Specifications of E.U.T are:

Video		
Imaging Device	1/2.9" 2.19M CMOS	
Total Pixels	2,000(H) x 1,121(V)	
Effective Pixels	1,984(H) x 1,105(V)	
Scanning System	Progressive	
Adia dibantantan	Color: 0.18Lux (1/30sec, F2.0), 0.003Lux (2sec, F2.0)	
Min. Illumination	B/W : OLux (IR LED on)	
Lens		
Focal Length (Zoom Ratio)	6mm	
Max. Aperture Ratio	F 2.0	
Angular Field of View	H:51°/V:29°/D:58°	
Min. Object Distance	0.5m(1.64ft)	
Lens Type	Fixed	
Mount Type	Board type	
Pan / Tilt / Rotate		
Pan / Tilt /Rotate Range	0~350° / 0~67° / 0~355°	
Operational		
IR Viewable Length	20m	
Camera Title	Off / On (Displayed up to 15 characters)	
Day & Night	Auto(ICR) / Color / B/W / Schedule	
Backlight Compensation	Off / BLC / WDR	
Wide Dynamic Range	120dB	
Contrast Enhancement	SSDR(Off / On)	
Digital Noise Reduction	SSNR(Off / On)	
Motion Detection	Off / On (4ea rectangler zones)	
Privacy Masking	Off / On (6ea rectangler zones)	
Gain Control	Off / Low / Middle / High	
White Balance	ATW / AWC / Manual / Indoor / Outdoor	
LDC(Lens distortion correction)	On/Off (5 levels with Min/Max)	
Electronic Shutter Speed	Minimum / Maximum / Anti flicker	
Flip / Mirror	Flip / Mirror / Hallway view	
Intelligent Video Analytics	Motion Detection, Tampering	
Alarm Triggers	Motion detection, Tampering Detection, SD card error	
	File upload via FTP and E-Mail	
Alarm Events	Local storage recording at Event	
	Notification via E-Mail	
Network		
Ethernet	RJ-45 (10/100BASE-T)	
Video Compression Format	H.264, MJPEG	
Resolution	1920x1080 / 1280x1024 / 1280x960 / 1280x720 / 1024x768 /800x600 / 800x448 /	
	720x576 / 640x480 / 640x360 / 320x240	



3701, 40, Simin-daero 365beon-gil, Dongan-gu, Anyang-si, Gyeonggi-do, 14057, Korea Tel: +82-31-425-6200 / Fax: +82-31-424-0450 www.kes.co.kr Test report No.: KES-E1-18T0032 Page (5) of (60)

	H.264 : Max 30fps at all resolutions	
Max. Framerate	MJPEG: Max.1fps at 1920x1080/1280x1024/1280x720/1024x768, Max. 15fps at	
	other resolution	
WiseStreamⅡ	Support	
Video Quality Ajustment	H.264/MJPEG : Target Bitrate Level Control	
Bitrate control method	H.264 : CBR or VBR, MJPEG : VBR	
Streaming Capability	Multiple streaming(up to 3 profiles)	
Audio I/O	-	
Audio Compression Format	-	
Audio Communication	-	
IP	IPv4, IPv6	
	TCP/IP, UDP/IP, RTP(UDP), RTP(TCP), RTCP,RTSP, NTP, HTTP, HTTPS, SSL/TLS, DHCP,	
Protocol	PPPOE, FTP, SMTP, ICMP, IGMP, SNMPv1/v2c/v3(MIB-2), ARP, DNS, DDNS, QoS, PIM-	
	SM, UPnP, Bonjour	
Committee	HTTPS(SSL) Login Authentication, Digest Login Authentication	
Security	IP Address Filtering, User access Log, 802.1X Authentication(EAP-TLS, EAP-LEAP)	
Streaming Method	Unicast / Multicast	
Max. User Access	6 users at Unicast Mode	
	Micro SD/SDHC/SDXC Max 32G	
Edge storage	- Motion images recorded in the SD memory card can be downloaded	
	- Manual recording at Local PC	
	ONVIF Profile S, G	
Application Programming Inter	SUNAPI(HTTP API)	
	English, French, German, Spanish, Italian, Chinese, Korean,	
Webpage Language	Russian, Japanese, Swedish, Denish, Portuguese, Turkish, Polish, Czech, Rumanian,	
	Serbian, Dutch, Croatia, Hungary, Greek, Finnish, Norwegian	
	Supported OS: Windows 7, 8.1, 10, Mac OS X 10.10, 10.11, 10.12	
	Non-plugin Webviewer	
Web Viewer	- Supported Browser : Google Chrome 63, MS Edge 41, Mozilla Firefox 57 (Window	
The Council	64bit only), Apple Safari 11 (Mac OS X only)	
	Plug-in Webviewer	
Central Management Software	Supported Browser: MS Explore 11	
	Smartviewer, SSIVI	
Environmental	4000 F500 (1 1) 000 P11	
	-10°C ~ +55°C / Less than 90% RH	
	-30°C ~ +60°C (-22°F ~ +140°F) / Less than 90% RH	
Electrical		
Input Voltage / Current	PoE(IEEE802.3af, Class3)	
Power Consumption	6.5W	
Mechanical		
Color / Material	White / Plastic	
Dimension (WxHxD)	Ø 110.0mm(4.33") x 86.0(3.39")mm	
Weight	230g(0.51lb)	



3701, 40, Simin-daero 365beon-gil, Dongan-gu, Anyang-si, Gyeonggi-do, 14057, Korea Tel: +82-31-425-6200 / Fax: +82-31-424-0450 www.kes.co.kr Test report No.: KES-E1-18T0032 Page (6) of (60)

## 1.1 Test Voltage & Frequency

	Unless indicated otherwise on the individual data sheet or test results, the test voltage and frequency was as indicated below.					e		
	Voltage	☐ 230Vac	☐ 100 Vac	□ 24	Vac	☐ 12 Vdc	⊠ PoE	
	Frequency	☐ <b>50</b> Hz	☐ 60 Hz		Hz			
1.2	Variant Model Differences							
	Lens magnification difference							
1.3	Device Modifications							
	Not applicable							

## 1.4 Equipment Under Test

Description	Model Number	Serial Number	Manufacturer	Remarks
Network Camera	LND-6030RP	-	Hanwha Techwin (Tianjin) Co.,Ltd.	E.U.T

## 1.5 Support Equipments

Description	<b>Model Number</b>	Serial Number	Manufacturer	Remarks
PoE Adaptor	ANY4805C-LT1	10H300002	ANY ELECTRONICS CO., LTD	-
Notebook	NT630Z5J	JK9091EF400142M	SAMSUNG ELECTRONICS CO., LTD.	-
Notebook AC/DC Adaptor	A13-040N2A	CN60BA4400313A D0N843KO2OO	Chicony Power Technology (suzhou)Co., Ltd.	-
Micro SD Card	-	-	SanDisk	_



3701, 40, Simin-daero 365beon-gil, Dongan-gu, Anyang-si, Gyeonggi-do, 14057, Korea Tel: +82-31-425-6200 / Fax: +82-31-424-0450 www.kes.co.kr Test report No.: KES-E1-18T0032 Page (7) of (60)

## 1.6 External I/O Cabling

Start		ENI	Cable Spec.		
Description	I/O Port	Description	I/O Port	Length	Shield
Network Camera (E.U.T)	RJ-45	PoE Adaptor	RJ-45	3.0	U
PoE Adaptor	RJ-45	Notebook	RJ-45	3.0	U
Network Camera (E.U.T)	Micro SD Slot	Micro SD Card	Micro SD Slot	-	-

<sup>\*</sup> Unshielded=U, Shielded=S

## 1.7 E.U.T Operating Mode(s)

Test Mode	operating
PoE	E.U.T Monitoring, Ping Test

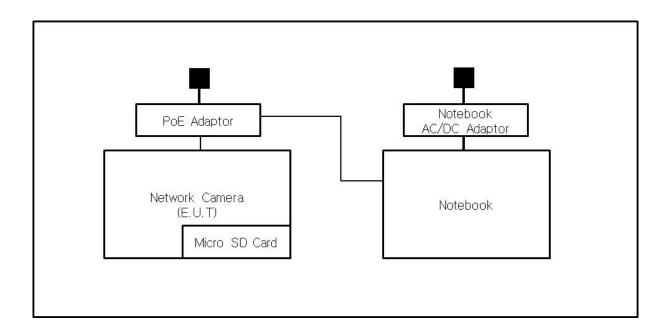
E.U.T Test operating S/W				
Name	Version	Manufacture Company		
Webviewer	-	Hanwha Techwin Co., Ltd.		



3701, 40, Simin-daero 365beon-gil, Dongan-gu, Anyang-si, Gyeonggi-do, 14057, Korea Tel: +82-31-425-6200 / Fax: +82-31-424-0450 www.kes.co.kr Test report No.: KES-E1-18T0032 Page (8) of (60)

## 1.8 Configuration

■ AC Main
□ DC Main





3701, 40, Simin-daero 365beon-gil, Dongan-gu, Anyang-si, Gyeonggi-do, 14057, Korea Tel: +82-31-425-6200 / Fax: +82-31-424-0450 www.kes.co.kr Test report No.: KES-E1-18T0032 Page (9) of (60)

## 1.9 Remarks when standards applied

N/A

## 1.10 Calibration Details of Equipment Used for Measurement

Test equipment and test accessories are calibrated on regular basis. The maximum time between calibrations is one year or what is recommended by the manufacturer, whichever is less.

### 1.11 Test Facility

The measurement facility is located at 473-21 Gayeo-ro, Yeoju-si, Gyeonggi-do, 12658, Korea. The sites are constructed in conformance with the requirements of ANSI C63.4 and CISPR Publication 32.

## 1.12 Laboratory Accreditations and Listings

Country	Country Agency Scope of Accreditation		Logo
USA	FCC	3 & 10 meter Open Area Test Sites and one conducted site to perform FCC Part 15/18 measurements.	FC
JAPAN	VCCI	Mains Ports Conducted Interference Measurement, Telecommunication Ports Conducted Disturbance Measurement and Radiation 10 meter site, Facility for measuring radiated disturbance above 1	R-4308, C-4798, T-2311, G-914
KOREA	MSIP	EMI (10 meter Open Area Test Site and two conducted sites) Radio(3 & 10 meter Open Area Test Sites and one conducted site) EMS (ESD, RS, EFT/Burst, Surge, CS, Magnetic, Dips and interruptions)	KR0100
Canada	IC	3 & 10 meter Open Area Test Sites and one conducted site	4769B-1
Europe <b>CE</b>		EMI (10 meter Open Area Test Site and two conducted sites) Radio(3 & 10 meter Open Area Test Sites and one conducted site) EMS (ESD, RS, EFT/Burst, Surge, CS, Magnetic, Dips and interruptions)	(
International	KOLAS	EMI (10 meter Open Area Test Site and two conducted sites) Radio(3 & 10 meter Open Area Test Sites and one conducted site) EMS (ESD, RS, EFT/Burst, Surge, CS, Magnetic, Dips and interruptions)	ARORATORY ACCREDITATION OF TESTING NO. 489



3701, 40, Simin-daero 365beon-gil, Dongan-gu, Anyang-si, Gyeonggi-do, 14057, Korea Tel: +82-31-425-6200 / Fax: +82-31-424-0450 www.kes.co.kr Test report No.: KES-E1-18T0032 Page (10) of (60)

## 2.0 Test Regulations

☐ EN 61326-1:2013

The emissions tests were performed according	to following regulat	ions:
☐ EN 61000-6-3:2011		
☐ EN 61000-6-1:2007		
☐ EN 61000-6-4:2007 +A1:2011		
☐ EN 61000-6-2:2005		
☐ EN 55011:2007 +A1:2010	☐ Group 1 ☐ Class A	☐ Group 2 ☐ Class B
☐ EN 55014-1:2006 +A2:2011		
☐ EN 55014-2:1997 +A2:2008		
☐ EN 55015:2013		
☐ EN 61547:2009		
	⊠ Class A	☐ Class B
☐ EN 55024:2010 +A1:2015		
⊠ EN 50130-4:2011		
☐ EN 61000-3-2:2014		
☐ EN 61000-3-3:2013		



3701, 40, Simin-daero 365beon-gil, Dongan-gu, Anyang-si, Gyeonggi-do, 14057, Korea Tel: +82-31-425-6200 / Fax: +82-31-424-0450 www.kes.co.kr Test report No.: KES-E1-18T0032 Page (11) of (60)

☐ VCCI V-3 / 2015.04	☐ Class A	☐ Class B
☐ AS/NZS CISPR22:2009 +A1:2010	☐ Class A	☐ Class B
☐ 47 CFR Part 15, Subpart B		
☐ CISPR 22:2009 +A1:2010	☐ Class A	☐ Class B
☐ ANSI C63.4-2009		
☐ IC Regulation ICES-003 : 2016		
☐ CAN/CSA CISPR 22-10	☐ Class A	☐ Class B
☐ ANSI C63.4-2014		
☐ RE- Directive 2014/53/EU		
☐ EN 301 489-1 V1.9.2		
☐ Equipment for fixed use ☐ Equipment for vehicular use ☐ Equipment for portable use		
☐ EN 301 489-3 V1.6.1		
☐ EN 301 489-17 V2.2.1		
□ FN 60945:2002		



3701, 40, Simin-daero 365beon-gil, Dongan-gu, Anyang-si, Gyeonggi-do, 14057, Korea Tel: +82-31-425-6200 / Fax: +82-31-424-0450 www.kes.co.kr Test report No.: KES-E1-18T0032 Page (12) of (60)

## 2.1 Conducted Emissions at Mains Power Ports

**Test Date** 

N/A

**Test Location** 

Electro wave Shieldroom #6

#### **Test Equipment**

Used	Description	Model Number	Manufacturer	Serial Number	Cal. Due
	EMI Test S/W	EMC32	R&S	9.12.00	-
	EMI TEST RECEIVER	ESR3	R&S	101781	04, 27, 2018
	LISN	ENV216	R & S	101787	01, 11, 2018
	LISN	ESH2-Z5	R & S	100450	04, 27, 2018
	PULSE LIMITER	ESH3-Z2	R & S	101915	11, 27, 2018
	LISN	NNBM8124	SCHWARZBECK	8124-1002	08, 07, 2018
	LISN	NNBM8124	SCHWARZBECK	8124-1003	08, 07, 2018

## **Test Conditions** Temperature: $^{\circ}$ Relative Humidity: % R.H. **Frequency Range of Measurement** 150 kHz to 30 MHz **Instrument Settings** IF Band Width: 9 kHz **Test Results** The requirements are: **PASS NOT PASS** NOT APPLICABLE Remarks N/A

#### KES Co., Ltd.

3701, 40, Simin-daero 365beon-gil, Dongan-gu, Anyang-si, Gyeonggi-do, 14057, Korea Tel: +82-31-425-6200 / Fax: +82-31-424-0450 www.kes.co.kr Test report No.: KES-E1-18T0032 Page (13) of (60)

## 2.2 Conducted Emissions at Telecommunication Ports

**Test Date** 

Dec. 27, 2017

**Test Location** 

Electro wave Shieldroom #6

#### **Test Equipment**

Used	Description	Model Number	Manufacturer	Serial Number	Cal. Due
$\boxtimes$	EMI Test S/W	EMC32	R&S	9.12.00	-
$\boxtimes$	EMI TEST RECEIVER	ESR3	R&S	101781	04, 27, 2018
$\boxtimes$	LISN	ENV216	R&S	101787	01, 11, 2018
$\boxtimes$	LISN	ESH2-Z5	R & S	100450	04, 27, 2018
$\boxtimes$	PULSE LIMITER	ESH3-Z2	R&S	101915	11, 27, 2018
$\boxtimes$	8-WIRE ISN CAT3,5	ENY81	R&S	100174	01, 11, 2018
	8-WIRE ISN CAT6	ENY81-CAT6	R&S	101665	01, 11, 2018
	ISN	ISN S8	SCHWARZBECK	ISN-S8- 0019	05, 12, 2018
	CDN	CDNS502A	TESEQ	40431	01, 11, 2018

#### **Test Conditions**

Temperature: 22,0  $^{\circ}$ C Relative Humidity: 41,2  $^{\circ}$ R.H.

#### **Frequency Range of Measurement**

150 kHz to 30 MHz

#### **Instrument Settings**

IF Band Width: 9 kHz

#### **Test Results**

The requirements are:

☐ NOT PASS

■ NOT APPLICABLE

#### Remarks

See Appendix A for test data.

This report shall not be reproduced except in full, without the written approval of KES Co., Ltd. The results shown in this test report refer only to the sample(s) tested unless otherwise stated.

#### KES Co., Ltd.

3701, 40, Simin-daero 365beon-gil,
Dongan-gu, Anyang-si, Gyeonggi-do, 14057, Korea
Tel: +82-31-425-6200 / Fax: +82-31-424-0450
www.kes.co.kr

Test report No.: KES-E1-18T0032 Page (14) of (60)

## 2.3 Radiated Electric Field Emissions (Below 1 %)

**Test Date** Dec. 29, 2017

**Test Location** 

OPEN AREA TEST SITE #2

#### **Test Equipment**

Used	Description	Model Number	Manufacturer	Serial Number	Cal. Due
$\boxtimes$	EMI Test S/W	EP5/RE	TOYO Corporation	6.0.0	-
$\boxtimes$	EMI TEST RECEIVER	ESU26	R&S	100551	04, 18, 2018
$\boxtimes$	AMPLIFIER	SCU 01	R&S	100603	11, 27, 2018
$\boxtimes$	TRILOG- BROADBAND ANTENNA	VULB9163	Schwarzbeck	716	11, 28, 2018

#### **Test Conditions**

Temperature: 21,3  $^{\circ}$ C Relative Humidity: 41,8  $^{\circ}$ R.H.

## **Frequency Range of Measurement**

30 MHz to 1 GHz

#### **Instrument Settings**

IF Band Width: 120 kHz

#### **Test Results**

The requirements are:

□ PASS

☐ NOT PASS

■ NOT APPLICABLE

#### Remarks

See Appendix A for test data.

#### KES Co., Ltd.

3701, 40, Simin-daero 365beon-gil, Dongan-gu, Anyang-si, Gyeonggi-do, 14057, Korea Tel: +82-31-425-6200 / Fax: +82-31-424-0450 www.kes.co.kr Test report No.: KES-E1-18T0032 Page (15) of (60)

## 2.4 Radiated Electric Field Emissions (Above 1 6Hz)

**Test Date** Dec. 28, 2017

**Test Location** 

SEMI ANECHOIC CHAMBER #3

#### **Test Equipment**

Used	Description	Model Number	Manufacturer	Serial Number	Cal. Due
	EMI Test S/W	EP5/RE	TOYO Corporation	6.0.0	-
$\boxtimes$	EMI TEST RECEIVER	ESR7	R&S	101190	08, 07, 2018
$\boxtimes$	PREAMPLIFIER	8449B	AGILENT	3008A01967	05, 31, 2018
	ATTENUATOR	8491A	HP	32173	03, 24, 2018
$\boxtimes$	DOUBLE RIDGED HORN ANTENNA	SAS-571	A.H.SYSTEM, INC	781	05, 02, 2019

#### **Test Conditions**

Temperature: 22,3  $^{\circ}$ C Relative Humidity: 43,0  $^{\circ}$ R.H.

#### **Frequency Range of Measurement**

1 GHz to 6 GHz

## **Instrument Settings**

IF Band Width: 1 ₩2

#### **Test Results**

The requirements are:

PASS

☐ NOT PASS

■ NOT APPLICABLE

#### Remarks

See Appendix A for test data.



3701, 40, Simin-daero 365beon-gil, Dongan-gu, Anyang-si, Gyeonggi-do, 14057, Korea Tel: +82-31-425-6200 / Fax: +82-31-424-0450 www.kes.co.kr Test report No.: KES-E1-18T0032 Page (16) of (60)

#### 2.5 Harmonic Current Emissions

#### **Test Date**

N/A

#### **Test Location**

Electro wave Shieldroom

#### **Test Equipment**

Used	Description	Model Number	Manufacturer	Serial Number	Cal. Due
	EMI Test S/W	dpa.control	EM TEST	5.4.11.0	-
	DIGITAL POWER ANALYZER	DPA 500N	EM TEST	V1024106759	08, 09, 2018
	POWER SOURCE	ACS 500N6	EM TEST	V1024106760	-

Test Conditions	$^{\circ}$
Relative Humidity:	<b>%</b> R.H.
Classification of Equipment  Class A  Class B  Class C(Below 25 W)  Class C(Above 25 W)  Class D	for Harmonic Current Emissions
<b>Test Results</b> The requirements are:	
<ul><li>□ PASS</li><li>□ NOT PASS</li><li>⋈ NOT APPLICABLE</li></ul>	
Remarks N/A: Because the E.U.T power is	PoE, limits are not specified.



3701, 40, Simin-daero 365beon-gil, Dongan-gu, Anyang-si, Gyeonggi-do, 14057, Korea Tel: +82-31-425-6200 / Fax: +82-31-424-0450 www.kes.co.kr Test report No.: KES-E1-18T0032 Page (17) of (60)

## 2.6 Voltage Fluctuations and Flicker

#### **Test Date**

N/A

#### **Test Location**

Electro wave Shieldroom

#### **Test Equipment**

Used	Description	<b>Model Number</b>	Manufacturer	Serial Number	Cal. Due
	EMI Test S/W	dpa.control	EM TEST	5.4.11.0	-
	DIGITAL POWER ANALYZER	DPA 500N	EM TEST	V1024106759	08, 08, 2018
	POWER SOURCE	ACS 500N6	EM TEST	V1024106760	-

<b>Test Conditions</b>	င
Relative Humidity:	% R.H.
<b>Test Results</b> The requirements are:	
☐ PASS ☐ NOT PASS ☑ NOT APPLICABLE	
Remarks N/A: Because the F.U.T power is P	PoF. limits are not specified.



3701, 40, Simin-daero 365beon-gil,
Dongan-gu, Anyang-si, Gyeonggi-do, 14057, Korea
Tel: +82-31-425-6200 / Fax: +82-31-424-0450
www.kes.co.kr

Test report No.: KES-E1-18T0032 Page (18) of (60)

### 3.0 Criteria for compliance

Criteria for compliance was based on the following guidelines:

EN 50130-4:2011 Alarm systems-Part 4: Electromagnetic compatibility Product family standard: Immunity requirements for components of fire, intruder and social alarm systems

The variety and the diversity of the apparatus within the scope of this document makes it

difficult to define precise criteria for the evaluation of the immunity test results.

If as a result of the application of the tests defined in this standard, the apparatus

becomes dangerous or unsafe then the apparatus shall be deemed to have failed the test.

A functional description and a definition of performance by the manufacture and noted in the test

report, based on the following criteria:

#### **Electrostatic discharge**

There shall be no damage, malfunction or change of status due to the conditioning.

Flickering of an indicator during the application of discharge is permissible, providing that is no residual change in the EUT or any change in outputs, which could be interpreted by associated equipment as a change.

#### Radiated electromagnetic fields

There shall be no damage, malfunction or change of status due to the conditioning.

Flickering of an indicator during the application of discharge is permissible, providing

which could be interpreted by associated equipment as a change, and no such

Flickering of indicators occurs at a field strength of 3 V/m.

For components of CCTV systems, where the picture is allowed at 10 V/m, providing.

(a) there is no permanent damage or change to EUT

(e.g. no corruption of memory or changes to programmable setting etc.)

- (c) there is no observable deterioration of the picture at 1  $\,\text{V/m}$ .



3701, 40, Simin-daero 365beon-gil,
Dongan-gu, Anyang-si, Gyeonggi-do, 14057, Korea
Tel: +82-31-425-6200 / Fax: +82-31-424-0450
www.kes.co.kr

Test report No.: KES-E1-18T0032 Page (19) of (60)

#### Fast transient burst / slow high energy voltage surge

There shall be no damage, malfunction or change of status due to the conditioning.

Flickering of an indicator during the application of discharge is permissible, providing

That there is no residual is permissible, providing that there is no residual change in the EUT or any

change in outputs, which could be interpreted by associated equipment as a change.

#### **Conducted RF immunity**

There shall be no damage, malfunction or change of status due to the conditioning.

Flickering of an indicator during the application of discharge is permissible, providing

That there is no residual is permissible, providing that there is no residual change in the EUT or any

change in outputs, which could be interpreted by associated equipment as a change, and no such flickering of indicators oeuvres at U = 130 dB  $\mu$ V.

For component of CCTV systems, where the status is monitored by observing the TV picture, then deterioration of the picture is allowed at U = 140 dB  $\mu$ V, providing:

- (a) there is no permanent damage or change to the EUT
- (e.g. no corruption of memory or changes to programmable settings etc.)
- (b) at U = 130  $dB\mu$ , any deterioration of the picture is so minor that the system could still be used; and
- (c) there in no observable deterioration of the picture at U = 120 dB  $\mu$ V.

#### Voltage dip/interruption / Voltage variation

There shall be no damage, malfunction or change of status due to the conditioning.

Flickering of an indicator during the conditioning is permissible, providing that there is no residual

change in the EUT or any change in outputs, which could be interpreted by associated equipment

as a change. The EUT shall meet the acceptance criteria for the functional test, after the conditioning.



3701, 40, Simin-daero 365beon-gil, Dongan-gu, Anyang-si, Gyeonggi-do, 14057, Korea Tel: +82-31-425-6200 / Fax: +82-31-424-0450 www.kes.co.kr Test report No.: KES-E1-18T0032 Page (20) of (60)

## 3.1 Electrostatic Discharge

#### **Reference Standard**

EN 61000-4-2:2009

**Test Date** Dec. 31, 2017

**Test Location** 

EMS-ESD: Electro wave Shieldroom #7

#### **Test Equipment**

Used	Description	Model Number	Manufacturer	Serial Number	Cal. Due
$\boxtimes$	ESD SIMULATOR	ESS-2000	Noise Ken	ESS01Z0454	10, 11, 2018
	HCP	-	KES	-	-
$\boxtimes$	VCP	-	KES	-	_

#### **Test Conditions**

Temperature: 21,6  $^{\circ}$ C Relative Humidity: 41,9  $^{\circ}$ R.H. Atmospheric Pressure: 101,0  $^{\circ}$ Pa

#### KES Co., Ltd.

3701, 40, Simin-daero 365beon-gil, Dongan-gu, Anyang-si, Gyeonggi-do, 14057, Korea Tel: +82-31-425-6200 / Fax: +82-31-424-0450 www.kes.co.kr Test report No.: KES-E1-18T0032 Page (21) of (60)

	_		
Toct	Sno	CITIC	STIANC
IESL	SUE		ations

Discharge	Factor:	≥ 1 s
-----------	---------	-------

Discharge Impedance: 330 ohm / 150 pF

Kind of Discharge: Air, Contact (direct and indirect)

Polarity: Positive and Negative

Number of Discharge: 10 at all locations for Air discharge

10 at all locations for Contact discharge

Discharge Voltage:	Contact	Air	HCP	VCP
3 3	□ 2 kV	∠ kV	□ 2 kV	☐ 2 kV
	☐ 4 kV		☐ 4 kV	☐ 4 kV
	⊠ 6 kV	☐ 6 kV	$\boxtimes$ 6 kV	$\boxtimes$ 6 kV
	■ 8 kV	8 kV	8 kV	■ 8 kV
	☐ 15 kV	☐ 15 kV	☐ 15 kV	☐ 15 kV

Notes: HCP: Horizontal coupling plane

VCP: Vertical coupling plane

Required Performance Criteria: 


Complied



3701, 40, Simin-daero 365beon-gil, Dongan-gu, Anyang-si, Gyeonggi-do, 14057, Korea Tel: +82-31-425-6200 / Fax: +82-31-424-0450 www.kes.co.kr Test report No.: KES-E1-18T0032 Page (22) of (60)

### **Location of Discharge:**







3701, 40, Simin-daero 365beon-gil, Dongan-gu, Anyang-si, Gyeonggi-do, 14057, Korea Tel: +82-31-425-6200 / Fax: +82-31-424-0450 www.kes.co.kr Test report No.: KES-E1-18T0032 Page (23) of (60)

#### **Test Data**

Indirect Discharge

No.	Test Point	Discharge Method	Observations	Remarks
1	HCP Contact	Contact Discharge	Complied	-
2	VCP Contact	Contact Discharge	Complied	-

Direct Discharge

No.	Test Point	Discharge Method	Observations	Remarks
1	Enclosure	Air Discharge	Complied	-

Note: "Blank" = Not performed

Observations:

Complied - No degradation of function

#### **Test Results**

☑ PASS Required Performance Criteria☑ NOT PASS Required Performance Criteria

#### **Remarks**

PASS Required Performance Criteria.



3701, 40, Simin-daero 365beon-gil, Dongan-gu, Anyang-si, Gyeonggi-do, 14057, Korea Tel: +82-31-425-6200 / Fax: +82-31-424-0450 www.kes.co.kr Test report No.: KES-E1-18T0032 Page (24) of (60)

## 3.2 Radiated Electric Field Immunity

#### **Reference Standard**

EN 61000-4-3:2006 +A2:2010

**Test Date** Dec. 29, 2017

**Test Location** 

EMS-RS: ☐ SEMI ANECHOIC CHAMBER #2 ☐ SEMI ANECHOIC CHAMBER #3

#### **Test Equipment**

Used	Description	Model Number	Manufacturer	Serial Number	Cal. Due
	EMS Test S/W	EMC32	R&S	10.10.02	-
$\boxtimes$	SIGNAL GENERATOR	SMB 100A	R&S	177586	08, 07, 2018
$\boxtimes$	BROADBAND AMPLIFIER	BBA100	R&S	101239	08, 07, 2018
$\boxtimes$	BROADBAND AMPLIFIER	100S1G6M1	AR	579931	08, 07, 2018
	POWER METER	NRP2	R&S	103475	08, 07, 2018
$\boxtimes$	AVG POWER SENSOR	NRP-Z91	R & S	102526	08, 07, 2018
$\boxtimes$	AVG POWER SENSOR	NRP-Z91	R&S	102527	08, 07, 2018
	STACKED DOUBLE LOG- PER- ANTENNA	STPL9128 E	Schwarzbeck	9128ES-121	-
$\boxtimes$	DIRECTIONAL COUPLER	KYDC-D1070- DX40	KY TELECOM	KY150001	08, 07, 2018
$\boxtimes$	DOUBLE RIDGED HORN ANTENNA	SAS-571	A.H.SYSTEM, IN C	781	05, 02, 2019

#### **Test Conditions**

Temperature: 21,7  $^{\circ}$ C Relative Humidity: 42,0  $^{\circ}$ R.H. Atmospheric Pressure: 100,8  $^{\triangleright}$ Pa



Required Performance Criteria:

#### KES Co., Ltd.

3701, 40, Simin-daero 365beon-gil, Dongan-gu, Anyang-si, Gyeonggi-do, 14057, Korea Tel: +82-31-425-6200 / Fax: +82-31-424-0450 www.kes.co.kr Test report No.: KES-E1-18T0032 Page (25) of (60)

<b>Test Specifications</b> Antenna Polarization:			
Antenna Distance:	⊠ 3 m		
Field Strength:	☐ 1 V/m ☑ 10 V/m	☐ 3 V/m	
Frequency Range:	<ul><li>■ 80 MHz to 1 GHz</li><li>■ 80 MHz to 2,7 GHz</li></ul>	☐ 1,4 GHz to 2,7 GHz	
Modulation:	<ul><li></li></ul>		
Frequency step:	⊠ 1 % step		
Dwell Time:	□ 3 s		
# of Sides Radiated:	⊠ 4		



3701, 40, Simin-daero 365beon-gil, Dongan-gu, Anyang-si, Gyeonggi-do, 14057, Korea Tel: +82-31-425-6200 / Fax: +82-31-424-0450 www.kes.co.kr Test report No.: KES-E1-18T0032 Page (26) of (60)

#### **Test Data**

Cida Eymanad	Observations		
Side Exposed	Horizontal	Vertical	
Front	Complied	Complied	
Right	Complied	Complied	
Back	Complied	Complied	
Left	Complied	Complied	

Note: "Blank" = Not performed

Observations:
Complied - No degradation of function

Test Results

☑ PASS Required Performance Criteria
☐ NOT PASS Required Performance Criteria

#### **Remarks**

PASS Required Performance Criteria.



3701, 40, Simin-daero 365beon-gil,
Dongan-gu, Anyang-si, Gyeonggi-do, 14057, Korea
Tel: +82-31-425-6200 / Fax: +82-31-424-0450
www.kes.co.kr

Test report No.: KES-E1-18T0032 Page (27) of (60)

### 3.3 Electrical Fast Transients/Bursts

#### **Reference Standard**

EN 61000-4-4:2012

**Test Date** Dec. 31, 2017

**Test Location** 

EMS-EFT: Electro wave Shieldroom #7

#### **Test Equipment**

Used	Description	Model Number	Manufacturer	Serial Number	Cal. Due
	EMS Test S/W	iec.control	EM TEST	5.4.7	-
$\boxtimes$	ULTRA COMPACT SIMULATOR	UCS 500N7	EM TEST	P1608172950	11, 27, 2018
$\boxtimes$	MOTOR VARIAC	MV2616	EM TEST	P1552169719	11, 27, 2018
$\boxtimes$	CAPACITIVE COUPLING CLAMP	HFK	EM TEST	P1633183115	11, 27, 2018

## **Test Conditions**Temperature: 21,6 $^{\circ}$ C Relative Humidity: 41,9 $^{\circ}$ R.H. Atmospheric Pressure: 101,0 $^{\lozenge}$ Pa

**Test Specifications** Pulse Amplitude & Polarity: ☐ ± 1.0 kV ☐ ± 2.0 kV (AC Power Lines) ☐ ± 4.0 kV  $\boxtimes$  ± 1.0 kV Pulse Amplitude & Polarity:  $\square$  ± 0.5 kV (Other supply / Signal Lines) ☐ ± 2.0 kV Burst Period: **⊠** 300 ms ☐ 2 s □ 5 kHz **100** kHz Repetition Rate: Duration of Test Voltage:  $\boxtimes \geq 1 \text{ min}$ Required Performance Criteria:



3701, 40, Simin-daero 365beon-gil, Dongan-gu, Anyang-si, Gyeonggi-do, 14057, Korea Tel: +82-31-425-6200 / Fax: +82-31-424-0450 www.kes.co.kr Test report No.: KES-E1-18T0032 Page (28) of (60)

#### **Test Data**

☐ Input a.c. power ports – Coupling/Decoupling Network used					
Mada of Ameliantian	Observations				
Mode of Application	(+) Burst (kV)	(-) Burst (kV)			
-	-	-			
☐ Input d.c. power ports – Coupling/Decoupling Network used					
Made of Application	Observations				
Mode of Application	(+) Burst (kV)	(-) Burst (kV)			
	( ' ) = 3.1.2.3 (3.1.)	( )			
-	-	-			
Signal ports and telecommunication	-	-			
	-	- Clamp used			
Signal ports and telecommunication	- ation ports – Coupling C	- Clamp used			

Note: "Blank" = Not performed

Observations:

Complied - No degradation of function

#### **Test Results**

☑ PASS Required Performance Criteria☑ NOT PASS Required Performance Criteria

## Remarks

PASS Required Performance Criteria.



3701, 40, Simin-daero 365beon-gil, Dongan-gu, Anyang-si, Gyeonggi-do, 14057, Korea Tel: +82-31-425-6200 / Fax: +82-31-424-0450 www.kes.co.kr Test report No.: KES-E1-18T0032 Page (29) of (60)

## 3.4 Surge Transients

**Reference Standard** 

EN 61000-4-5:2014

**Test Date** 

N/A

**Test Location** 

EMS-Surge: Electro wave Shieldroom

#### **Test Equipment**

Used	Description	<b>Model Number</b>	Manufacturer	Serial Number	Cal. Due
	EMS Test S/W	iec.control	EM TEST	5.4.7	-
	ULTRA COMPACT SIMULATOR	UCS 500N7	EM TEST	P1608172950	11, 27, 2018
	MOTOR VARIAC	MV2616	EM TEST	P1552169719	11, 27, 2018
	CDN	CNV 508N1	EM TEST	P1610176296	11, 28, 2018
	CDN	CNV 504N7.3	EM TEST	P1744207079	12, 18, 2018

#### **Test Conditions**

Temperature:  $^{\circ}$ C Relative Humidity:  $^{\circ}$ M R.H. Atmospheric Pressure:  $^{\flat}$ Pa



3701, 40, Simin-daero 365beon-gil, Dongan-gu, Anyang-si, Gyeonggi-do, 14057, Korea Tel: +82-31-425-6200 / Fax: +82-31-424-0450 www.kes.co.kr Test report No.: KES-E1-18T0032 Page (30) of (60)

## **Test Specifications**

<b>AC Power Lines</b> Source Impedance:	12 ohm for common Mode and 2 ohm for differential Mode
Surge Amplitude :	Common Mode  ☐ (0,5 / 1,0 / 2,0) kV  Differential Mode ☐ (0,5 / 1,0) kV
Number of Surges:	☐ 5 surges per angle
Angle:	$\square$ 0°, 90°, 180°, 270° (input a.c. power port)
Polarity:	☐ Positive & Negative
Repetition Rate:	☐ 1 surge per min ☐ 1 surge per 30 sec.
Required Performance Criteria:	☐ Complied
Other supply / Signal Lines Source Impedance: Surge Amplitude:	42 ohm for common Mode  Common Mode  (0,5 / 1,0) kV
Number of Surges:	☐ 5 Surges
Polarity:	☐ Positive & Negative
Repetition Rate:	☐ 1 surge per min ☐ 1 surge per 30 sec.
Required Performance Criteria:	☐ Complied



3701, 40, Simin-daero 365beon-gil, Dongan-gu, Anyang-si, Gyeonggi-do, 14057, Korea Tel: +82-31-425-6200 / Fax: +82-31-424-0450 www.kes.co.kr Test report No.: KES-E1-18T0032 Page (31) of (60)

#### **Test Data**

☐ Line to Earth – Common Mode					
Made of Application	Observations				
Mode of Application	(+) Surge (kV)	(-) Surge (kV)			
-	=	=			

### **Signal Lines**

☐ Line to Earth – Common Mode					
Made of Application	Observations				
Mode of Application	(+) Surge (kV)	(-) Surge (kV)			
-	-	-			

Note: "Blank" = Not performed

Observations:

Complied - No degradation of function

<b>「est Results</b> ☐ PASS Required Performance Criteria	
NOT PASS Required Performance Criteri	a
Remarks	
<u>\/A</u>	

#### KES Co., Ltd.

3701, 40, Simin-daero 365beon-gil, Dongan-gu, Anyang-si, Gyeonggi-do, 14057, Korea Tel: +82-31-425-6200 / Fax: +82-31-424-0450 www.kes.co.kr Test report No.: KES-E1-18T0032 Page (32) of (60)

#### 3.5 Conducted Disturbance

#### **Reference Standard**

EN 61000-4-6:2014

**Test Date** Dec. 27, 2017

**Test Location** 

EMS-CS: Electro wave Shieldroom #6

#### **Test Equipment**

Used	Description	Model Number	Manufacturer	Serial Number	Cal. Due
$\boxtimes$	EMS Test S/W	icd.control	EM TEST	5.3.11	-
$\boxtimes$	CONTINUOUS WAVE SIMULATOR	CWS 500N1.4	EM TEST	P1602169880	11, 27, 2018
$\boxtimes$	ATTENUATOR	ATT 6/80	EM TEST	P1614178148	11, 27, 2018
$\boxtimes$	CDN	CDN M016	TESEQ	43694	11, 27, 2018
	CDN	CDN M016	TESEQ	43697	11, 27, 2018
$\boxtimes$	CDN	CDN T800	TESEQ	42800	11, 27, 2018
	EM CLAMP	KEMZ 801A	TESEQ	44099	11, 28, 2018

#### **Test Conditions**

**Test** 

Temperature: 22,0  $^{\circ}$ C Relative Humidity: 41,2  $^{\circ}$ R.H. Atmospheric Pressure: 100,0  $^{\circ}$ R

S	pecifications Frequency range:	$\boxtimes$	150 kHz to 100 MHz		☐ 150 kHz to 80 MHz	
	Voltage Level:		1 Vrms 10 Vrms		☐ 3 Vrms	
	Modulation:		AM, 80 %, 1 kHz sine PM, 1 Hz (0,5 s ON		OFF)	
	Frequency step:	$\boxtimes$	1 % step			
	Dwell Time:		1 s	☐ 3 s		
	Required Performance Criteria:		Complied			

This report shall not be reproduced except in full, without the written approval of KES Co., Ltd. The results shown in this test report refer only to the sample(s) tested unless otherwise stated.

#### KES Co., Ltd.

3701, 40, Simin-daero 365beon-gil, Dongan-gu, Anyang-si, Gyeonggi-do, 14057, Korea Tel: +82-31-425-6200 / Fax: +82-31-424-0450 www.kes.co.kr Test report No.: KES-E1-18T0032 Page (33) of (60)

#### **Test Data**

☐ Input a.c. power ports					
Coupling Location (Line Stressed)	Coupling Method	Observations			
-	CDN (□M2, □M3)	-			
Input d.c. power ports					
Coupling Location (Line Stressed)	Coupling Method	Observations			
-	CDN (□M2, □M3)	-			
	ication ports				
Coupling Location	Coupling Method	Observations			
(Line Stressed)					
(Line Stressed) RJ-45 (Camera)	CDN T800	Complied			
RJ-45 (Camera)  Notes: CDN = Coupling Decoupl "blank" = Not performed  Observations:	CDN T800	Complied			
RJ-45 (Camera)  Notes: CDN = Coupling Decoupl "blank" = Not performed	CDN T800	Complied			

PASS Required Performance Criteria.

Remarks



3701, 40, Simin-daero 365beon-gil, Dongan-gu, Anyang-si, Gyeonggi-do, 14057, Korea Tel: +82-31-425-6200 / Fax: +82-31-424-0450 www.kes.co.kr Test report No.: KES-E1-18T0032 Page (34) of (60)

## 3.6 Voltage Dips and Short Interruptions

#### **Reference Standard**

EN 61000-4-11:2004

**Test Date** 

N/A

**Test Location** 

EMS-Voltage dip: Electro wave Shieldroom

#### **Test Equipment**

Used	Description	Model Number	Manufacturer	Serial Number	Cal. Due
	EMS Test S/W	iec.control	EM TEST	5.4.7	-
	ULTRA COMPACT SIMULATOR	UCS 500N7	EM TEST	P1608172950	11, 27, 2018
	MOTOR VARIAC	MV2616	EM TEST	P1552169719	11, 27, 2018

#### **Test Conditions**

Temperature:  $^{\circ}$ C Relative Humidity:  $^{\circ}$ M R.H. Atmospheric Pressure:  $^{\lozenge}$ Pa



3701, 40, Simin-daero 365beon-gil, Dongan-gu, Anyang-si, Gyeonggi-do, 14057, Korea Tel: +82-31-425-6200 / Fax: +82-31-424-0450 www.kes.co.kr Test report No.: KES-E1-18T0032 Page (35) of (60)

### **Test Specifications & Observations/Remarks**

(Test	Voltage: V)					
	Test Level Duration [in period/ms (50 Hz)]		<u>Results</u>			
	☐ 20 % dip	□ 250 / 5 000	_			
	☐ 30 % dip	□ 25 / 500	_			
	☐ 60 % dip	□ 10 / 200	_			
	☐ 100 % dip	□ 250 / 5 000	_			
- Volta	ge variations					
	☐ Unom + 10 %	☐ 253.0 V (ac)	_			
	☐ Unom - 15 %	☐ 195.5 V (ac)	_			
	Observations: Complied – No degradation of function					
	Test Results  ☐ PASS Required Performance Criteria ☐ NOT PASS Required Performance Criteria ☑ NOT APPLICABLE					
	Remarks N/A					



3701, 40, Simin-daero 365beon-gil, Dongan-gu, Anyang-si, Gyeonggi-do, 14057, Korea Tel: +82-31-425-6200 / Fax: +82-31-424-0450 www.kes.co.kr Test report No.: KES-E1-18T0032 Page (36) of (60)

#### **APPENDIX A - TEST DATA**

## Conducted Emissions at Mains Power Ports [HOT]

N/A



3701, 40, Simin-daero 365beon-gil, Dongan-gu, Anyang-si, Gyeonggi-do, 14057, Korea Tel: +82-31-425-6200 / Fax: +82-31-424-0450 www.kes.co.kr Test report No.: KES-E1-18T0032 Page (37) of (60)

### [ NEUTRAL]

N/A

## ♦ Calculation

QuasiPeak[dBuV] / CAverage [dBuV] = Reading Value[dBuV] + Corr. [dB]

QuasiPeak / CAverage : The Final Value Reading Value : Not shown in the table.

Corr.: Correction values (LISN FACTOR + (Cable Loss + Pulse Limiter FACTOR))



3701, 40, Simin-daero 365beon-gil, Dongan-gu, Anyang-si, Gyeonggi-do, 14057, Korea Tel: +82-31-425-6200 / Fax: +82-31-424-0450 www.kes.co.kr Test report No.: KES-E1-18T0032 Page (38) of (60)

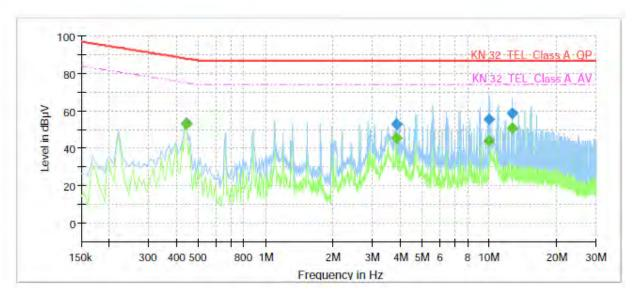
### **Conducted Emissions at Telecommunication Ports**

### [10 Mbps]

# **Common Information**

Test Description: Telecommunication Emission

Model No.: LND-6030RP Mode 10 Mbps Operator Name: KES



# Final Result

Frequency (MHz)	QuasiPeak (dBµV)	CAverage (dBµV)	Limit (dBµV)	Margin (dB)	Meas. Time	Bandwidth (kHz)	Line	Corr. (dB)
, ,	,	,	, ,	,	(ms)	, ,		, ,
0.440000	-	53.09	75.06	21.97	1000.0	9.000	Single Line	19.9
0.440000	53.66	-	88.06	34.40	1000.0	9.000	Single Line	19.9
3.860000	-	45.79	74.00	28.21	1000.0	9.000	Single Line	20.0
3.860000	52.80	-	87.00	34.20	1000.0	9.000	Single Line	20.0
10.005000		43.95	74.00	30.05	1000.0	9.000	Single Line	20.1
10.005000	55.78	-	87.00	31.22	1000.0	9.000	Single Line	20.1
12.660000		50.75	74.00	23.25	1000.0	9.000	Single Line	20.2
12.660000	59.00	-	87.00	28.00	1000.0	9.000	Single Line	20.2



3701, 40, Simin-daero 365beon-gil,
Dongan-gu, Anyang-si, Gyeonggi-do, 14057, Korea
Tel: +82-31-425-6200 / Fax: +82-31-424-0450
www.kes.co.kr

Test report No.: KES-E1-18T0032 Page (39) of (60)

### [100 Mbps]

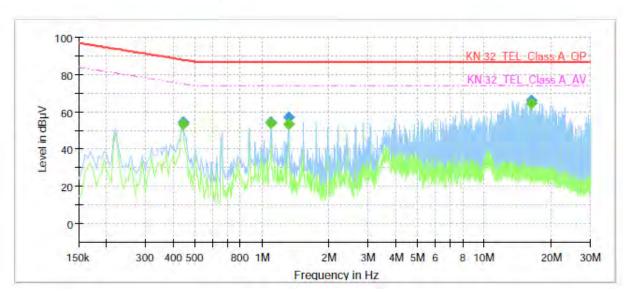
## **Common Information**

Test Description: Telecommunication Emission

 Model No.:
 LND-6030RP

 Mode
 100 Mbps

 Operator Name:
 KES



## Final Result

Frequency	QuasiPeak	CAverage	Limit	Margin	Meas.	Bandwidth	Line	Corr.
(MHz)	(dBµV)	(dBµV)	(dBµV)	(dB)	Time (ms)	(kHz)		(dB)
0.440000		53.35	75.06	21.71	1000.0	9.000	Single Line	19.9
0.440000	54.27		88.06	33.79	1000.0		Single Line	19.9
1.100000		53.76	74.00	20.24	1000.0	9.000	Single Line	20.2
1.100000	54.41		87.00	32.59	1000.0	9.000	Single Line	20.2
1.320000		53.23	74.00	20.77	1000.0	9.000	Single Line	20.2
1.320000	57.40		87.00	29.60	1000.0	9.000	Single Line	20.2
16.230000	-	64.56	74.00	9.44	1000.0	9.000	Single Line	20.2
16.230000	66.35		87.00	20.65	1000.0	9.000	Single Line	20.2

#### ♦ Calculation

QuasiPeak[dBuV] / CAverage [dBuV] = Reading Value[dBuV] + Corr. [dB]

QuasiPeak / CAverage : The Final Value Reading Value : Not shown in the table.

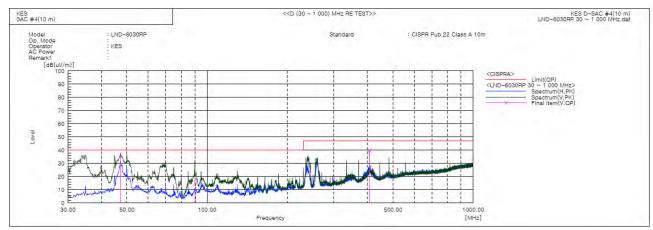
Corr.: Correction values (ISN FACTOR + (Cable Loss + Pulse Limiter FACTOR))



3701, 40, Simin-daero 365beon-gil,
Dongan-gu, Anyang-si, Gyeonggi-do, 14057, Korea
Tel: +82-31-425-6200 / Fax: +82-31-424-0450
www.kes.co.kr

Test report No.: KES-E1-18T0032 Page (40) of (60)

## Radiated Electric Field Emissions(Below 1 6 ₪)



Final Result

No.	Frequency	(P)	Reading	c.f	Result	Limit	Margin	Height	Angle	Remark
			QP		QP	QP	QP			
	[MHz]		[dB(uV)]	[dB(1/m)]	[dB(uV/m)]	[dB(uV/m)]	[dB]	[cm]	[deg]	
1	47.392	٧	63.4	-27.9	35.5	40.0	4.5	245.0	350.0	
2	90.427	٧	45.6	-30.4	15.2	40.0	24.8	359.0	156.0	
3	408.350	٧	60.0	-20.2	39.8	47.0	7.2	110.0	24.0	

#### ◆ Calculation - SEMI ANECHOIC CHAMBER #4(10 m)

Result(QP) [dB(W/m)] = (Reading(QP)[dB(W)] + c.f[dB(1/m)]

 $Margin(QP)[dB] = Limit[dB(\mu V/m)] - Result(QP)[dB(\mu V/m)]$ 

Reading(QP): Reading value, Result(QP): Reading value + Factor value

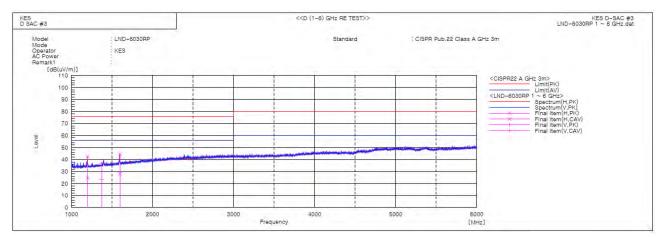
Limit(QP): Limit value, c.f: (ANT Factor + Cable Loss - Preamp Factor), Margin: Margin value



3701, 40, Simin-daero 365beon-gil,
Dongan-gu, Anyang-si, Gyeonggi-do, 14057, Korea
Tel: +82-31-425-6200 / Fax: +82-31-424-0450
www.kes.co.kr

Test report No.: KES-E1-18T0032 Page (41) of (60)

## Radiated Electric Field Emissions(Above 1 6 ₪)



Final Result

No.	Frequency	(P)	Reading	Reading	c.f	Result	Result	Limit	Limit	Margin	Margin	Height	Angle	Remark
			PK	CAV		PK	CAV	PK	AV	PK	CAV			
	[MHz]		[dB(uV)]	[dB(uV)]	[dB(1/m)]	[dB(uV/m)]	[dB(uV/m)]	[dB(uV/m)]	[dB(uV/m)]	[dB]	[dB]	[cm]	[deg]	
1	1199.649	Н	50.8	32.9	-8.5	42.3	24.4	76.0	56.0	33.7	31.6	100.0	4.6	
2	1372.974	V	44.0	30.7	-7.2	36.8	23.5	76.0	56.0	39.2	32.5	100.0	9.8	
3	1600.209	Н	49.7	33.3	-5.2	44.5	28.1	76.0	56.0	31.5	27.9	100.0	295.8	

### ♦ Calculation

Result(PK/CAV) [dB( $\mu$ V/m)] = (Reading(PK/CAV)[dB( $\mu$ V)] + c.f[dB(1/m)] Margin(PK/CAV)[dB] = Limit[dB( $\mu$ V/m)] - Result(PK/CAV) [dB( $\mu$ V/m)]

Reading(PK/CAV): Reading value, Result(PK/CAV): Reading value + Factor value

Reading(FR/CAV). Reading Value, Result(FR/CAV). Reading Value + Factor Value

Limit(QP): Limit value, c.f: (ANT Factor + Cable Loss - Preamp Factor), Margin: Margin value



3701, 40, Simin-daero 365beon-gil, Dongan-gu, Anyang-si, Gyeonggi-do, 14057, Korea Tel: +82-31-425-6200 / Fax: +82-31-424-0450 www.kes.co.kr Test report No.: KES-E1-18T0032 Page (42) of (60)

## Harmonic Current Emissions and Voltage Fluctuations and Flicker

In	leff [A]	% of Limit	Limit [A]	Result
L	1	N/A		1
	1		1	1

Harmonic currents less than 0.6% of the input current measured under the test conditions, or less than 5 mA, whichever is greater, are disregarded.



3701, 40, Simin-daero 365beon-gil, Dongan-gu, Anyang-si, Gyeonggi-do, 14057, Korea Tel: +82-31-425-6200 / Fax: +82-31-424-0450 www.kes.co.kr Test report No.: KES-E1-18T0032 Page (43) of (60)

Test Data - Harmonics (continued)

Maxim	Maximum harmonic current results							
Hn	leff [A]	% of Limit	Limit [A]	Result				
	I	N/A	I					

Harmonic currents less than 0.6% of the input current measured under the test conditions, or less than 5 mA, whichever is greater, are disregarded.



3701, 40, Simin-daero 365beon-gil, Dongan-gu, Anyang-si, Gyeonggi-do, 14057, Korea Tel: +82-31-425-6200 / Fax: +82-31-424-0450 www.kes.co.kr Test report No.: KES-E1-18T0032 Page (44) of (60)

Test Data - Voltage Fluctuations

# Maximum Flicker results

	EUT values	Limit	Result
Pst		N/A	
Plt			
dc [%]			
dmax [%]			
Tmax [s]			



3701, 40, Simin-daero 365beon-gil, Dongan-gu, Anyang-si, Gyeonggi-do, 14057, Korea Tel: +82-31-425-6200 / Fax: +82-31-424-0450 www.kes.co.kr Test report No.: KES-E1-18T0032 Page (45) of (60)

# **Test Setup Photos and Configuration**

# **Conducted Voltage Emissions**

N/A

N/A



3701, 40, Simin-daero 365beon-gil, Dongan-gu, Anyang-si, Gyeonggi-do, 14057, Korea Tel: +82-31-425-6200 / Fax: +82-31-424-0450 www.kes.co.kr Test report No.: KES-E1-18T0032 Page (46) of (60)

## **Conducted Telecommunication Emissions**








3701, 40, Simin-daero 365beon-gil, Dongan-gu, Anyang-si, Gyeonggi-do, 14057, Korea Tel: +82-31-425-6200 / Fax: +82-31-424-0450 www.kes.co.kr Test report No.: KES-E1-18T0032 Page (47) of (60)

# Radiated Electric Field Emissions(Below 1 6 ₪)









3701, 40, Simin-daero 365beon-gil, Dongan-gu, Anyang-si, Gyeonggi-do, 14057, Korea Tel: +82-31-425-6200 / Fax: +82-31-424-0450 www.kes.co.kr Test report No.: KES-E1-18T0032 Page (48) of (60)

# Radiated Electric Field Emissions(Above 1 6 ₪)







3701, 40, Simin-daero 365beon-gil, Dongan-gu, Anyang-si, Gyeonggi-do, 14057, Korea Tel: +82-31-425-6200 / Fax: +82-31-424-0450 www.kes.co.kr Test report No.: KES-E1-18T0032 Page (49) of (60)

# Harmonic Current Emissions and Voltage Fluctuations and Flicker

N/A



3701, 40, Simin-daero 365beon-gil, Dongan-gu, Anyang-si, Gyeonggi-do, 14057, Korea Tel: +82-31-425-6200 / Fax: +82-31-424-0450 www.kes.co.kr Test report No.: KES-E1-18T0032 Page (50) of (60)

## **Electrostatic Discharge**




# **Radiated Electric Field Immunity**





3701, 40, Simin-daero 365beon-gil, Dongan-gu, Anyang-si, Gyeonggi-do, 14057, Korea Tel: +82-31-425-6200 / Fax: +82-31-424-0450 www.kes.co.kr Test report No.: KES-E1-18T0032 Page (51) of (60)

# **Electrical Fast Transients/Bursts**





3701, 40, Simin-daero 365beon-gil, Dongan-gu, Anyang-si, Gyeonggi-do, 14057, Korea Tel: +82-31-425-6200 / Fax: +82-31-424-0450 www.kes.co.kr Test report No.: KES-E1-18T0032 Page (52) of (60)

## **Surge Transients**

N/A



3701, 40, Simin-daero 365beon-gil, Dongan-gu, Anyang-si, Gyeonggi-do, 14057, Korea Tel: +82-31-425-6200 / Fax: +82-31-424-0450 www.kes.co.kr Test report No.: KES-E1-18T0032 Page (53) of (60)

## **Conducted Disturbance**





3701, 40, Simin-daero 365beon-gil, Dongan-gu, Anyang-si, Gyeonggi-do, 14057, Korea Tel: +82-31-425-6200 / Fax: +82-31-424-0450 www.kes.co.kr Test report No.: KES-E1-18T0032 Page (54) of (60)

## **Voltage Dips and Short Interruptions**

N/A



3701, 40, Simin-daero 365beon-gil, Dongan-gu, Anyang-si, Gyeonggi-do, 14057, Korea Tel: +82-31-425-6200 / Fax: +82-31-424-0450 www.kes.co.kr Test report No.: KES-E1-18T0032 Page (55) of (60)

## **EUT External Photographs**

(Top)



(Bottom)





3701, 40, Simin-daero 365beon-gil, Dongan-gu, Anyang-si, Gyeonggi-do, 14057, Korea Tel: +82-31-425-6200 / Fax: +82-31-424-0450 www.kes.co.kr

Test report No.: KES-E1-18T0032 Page (56) of (60)

## **EUT Internal Photographs**

(Internal View)





3701, 40, Simin-daero 365beon-gil, Dongan-gu, Anyang-si, Gyeonggi-do, 14057, Korea Tel: +82-31-425-6200 / Fax: +82-31-424-0450 www.kes.co.kr Test report No.: KES-E1-18T0032 Page (57) of (60)

## **EUT Internal View - Main board**

(Top)







This report shall not be reproduced except in full, without the written approval of KES Co., Ltd. The results shown in this test report refer only to the sample(s) tested unless otherwise stated.



3701, 40, Simin-daero 365beon-gil, Dongan-gu, Anyang-si, Gyeonggi-do, 14057, Korea Tel: +82-31-425-6200 / Fax: +82-31-424-0450 www.kes.co.kr

Test report No.: KES-E1-18T0032 Page (58) of (60)

## **EUT Internal View - Subr board 1**

(Top)








This report shall not be reproduced except in full, without the written approval of KES Co., Ltd. The results shown in this test report refer only to the sample(s) tested unless otherwise stated.




3701, 40, Simin-daero 365beon-gil, Dongan-gu, Anyang-si, Gyeonggi-do, 14057, Korea Tel: +82-31-425-6200 / Fax: +82-31-424-0450 www.kes.co.kr Test report No.: KES-E1-18T0032 Page (59) of (60)

## **EUT Internal View - Sub board 2**

(Top)






This report shall not be reproduced except in full, without the written approval of KES Co., Ltd. The results shown in this test report refer only to the sample(s) tested unless otherwise stated.



3701, 40, Simin-daero 365beon-gil, Dongan-gu, Anyang-si, Gyeonggi-do, 14057, Korea Tel: +82-31-425-6200 / Fax: +82-31-424-0450 www.kes.co.kr Test report No.: KES-E1-18T0032 Page (60) of (60)

### **Label and Location**



## **Network Camera**

Model No: LND-6030RP

Manufacturer: Hanwha Techwin (Tianjin) Co.,Ltd.

Made in China

